ENME444 Mechanical Engineering Systems Design Spring 2020

Jessica Boesch, Thuyai Ha, Rachel Kelly, Jennie Le, Renmar Sarreal, Jason Vanisko

Project Scope

Background: Our team has been tasked with creating a specialized treadmill for our client, Imani Graham. She wants to exercise to maintain her blood pressure levels, however her disabilities prevent her from operating a traditional treadmill. Our product will accommodate her dwarfism and visual impairment, allowing her to exercise as she wants.

Objective: To design a set of guard rails that is at the client's desired height to assist her in getting on and off the treadmill.

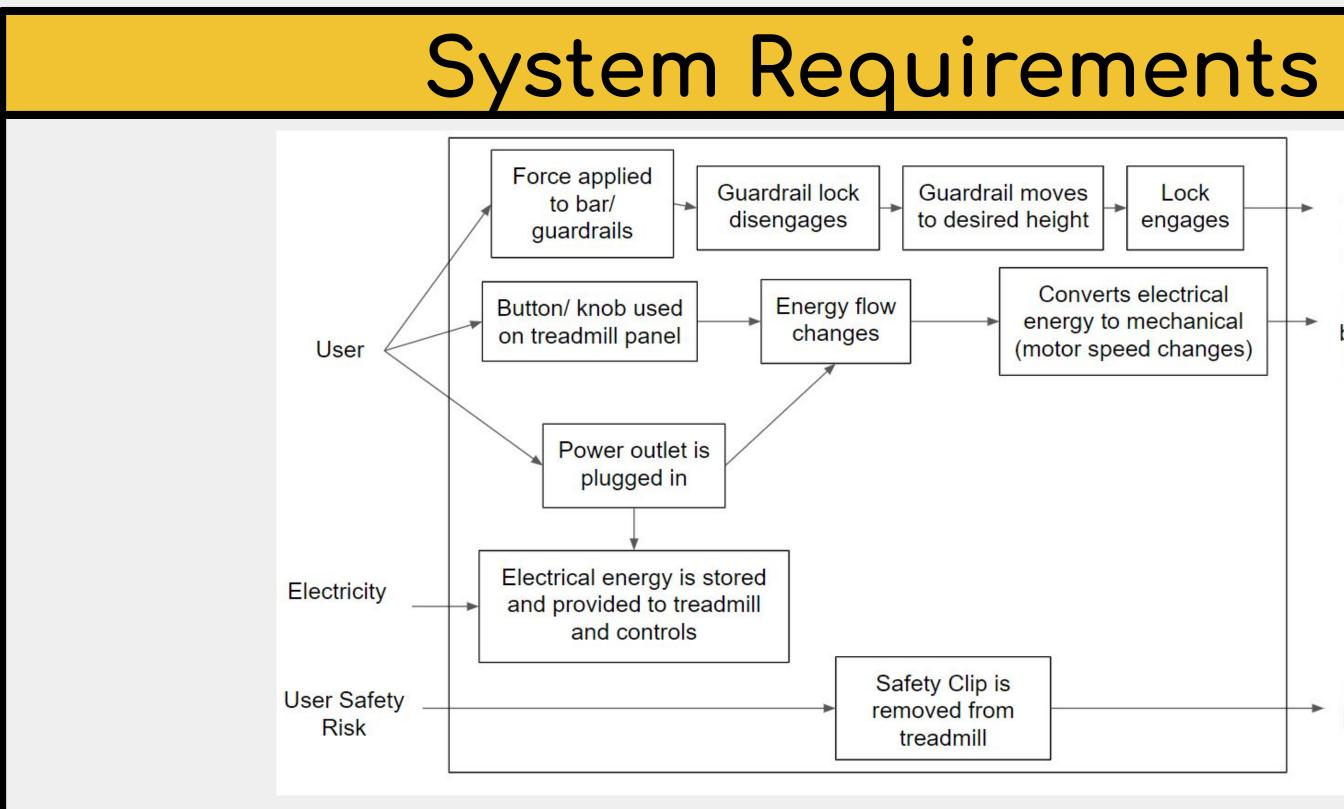


Figure 1: Functional Block Diagram

The system requirements for this project include: • Must have 2 guardrail heights -- 28" for walking and

- 37" for running, ³/₄ in diameter
- Must lower control panel to 28.5"
- ASTM regulations such as kill switch, guardrail grips, chamfered bars, and accessible belt height

Techy Ireads Imani's Modified Treadmill

Guardrail height is changed Treadmil belt speed

Treadmil belt stops

Final CAD Model

Figure 2: Final CAD Assembly of the modified treadmill with the lowered control panel and adjusted guardrails.

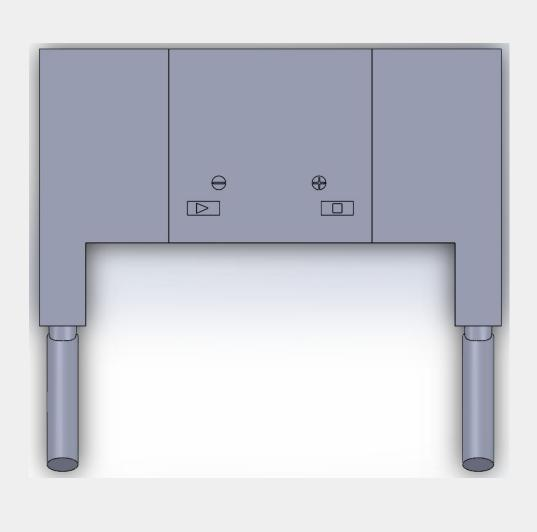


Figure 3: Top view of modified control panel, which was altered to simplify the control console as well as increase the size of the buttons.

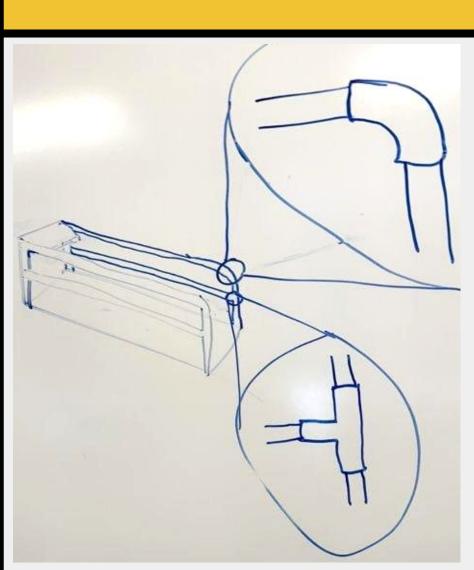


Figure 4: Initial sketch of guardrails




Figure 5: First prototype of guardrails made from PVC pipes and crutches

second prototype is in CAD shown in Figure 2





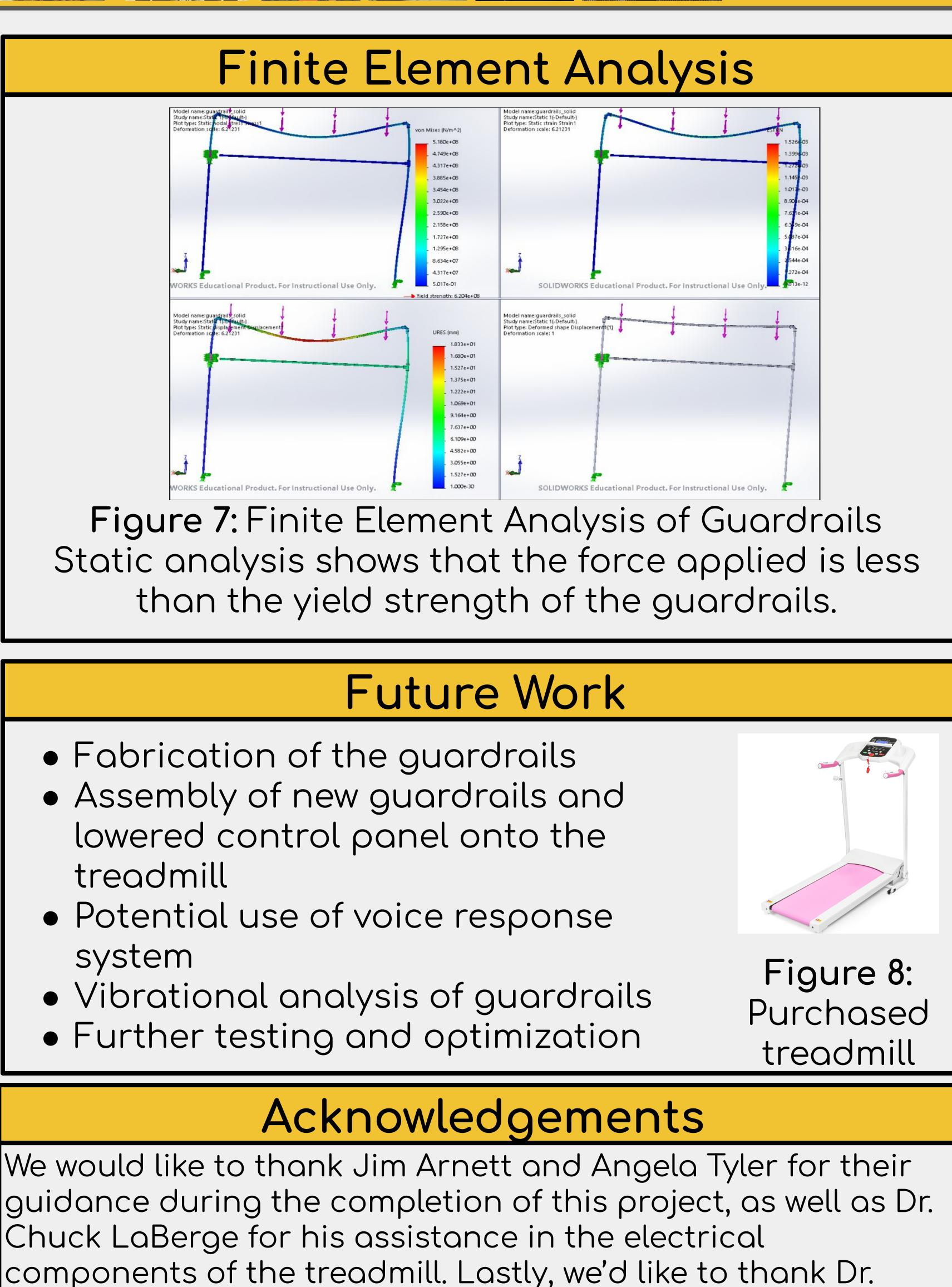


Design Evolution





Figure 6: 3D printed 1:10 scale model of the modified treadmill



Gurganus for her instruction throughout the semester.

ENME444 Mechanical Engineering Systems Design Spring 2020

Jessica Boesch, Thuyai Ha, Rachel Kelly, Jennie Le, Renmar Sarreal, Jason Vanisko



