



# Equilibrium – Hybrid Pressure Cooker

ENME 444 Mechanical Engineering Systems Design Spring 2020 Eric Goodman, Miles Johnson, Jared Rodriguez, Cameron Underwood



### Project Scope

Background: Across the developing world, open flame conventional cooking methods continue to have negative health and environmental consequences. Due to pollution levels, traditional cuisine, and team member cultural proficiency, Mongolia and Kazakhstan were chosen as target countries.

**Objective:** Develop a hybrid pressure cooker that takes advantage of solid fuel (coal, wood, dung, etc.) and electric resistance heating to reduce cooking time and minimize harmful solid fuel emissions.

# System Requirements

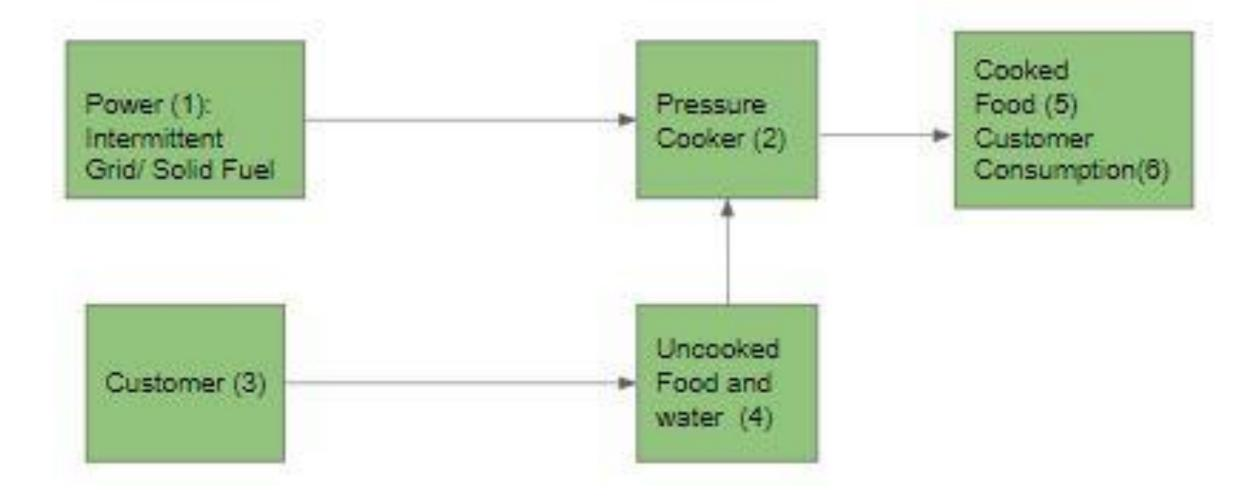
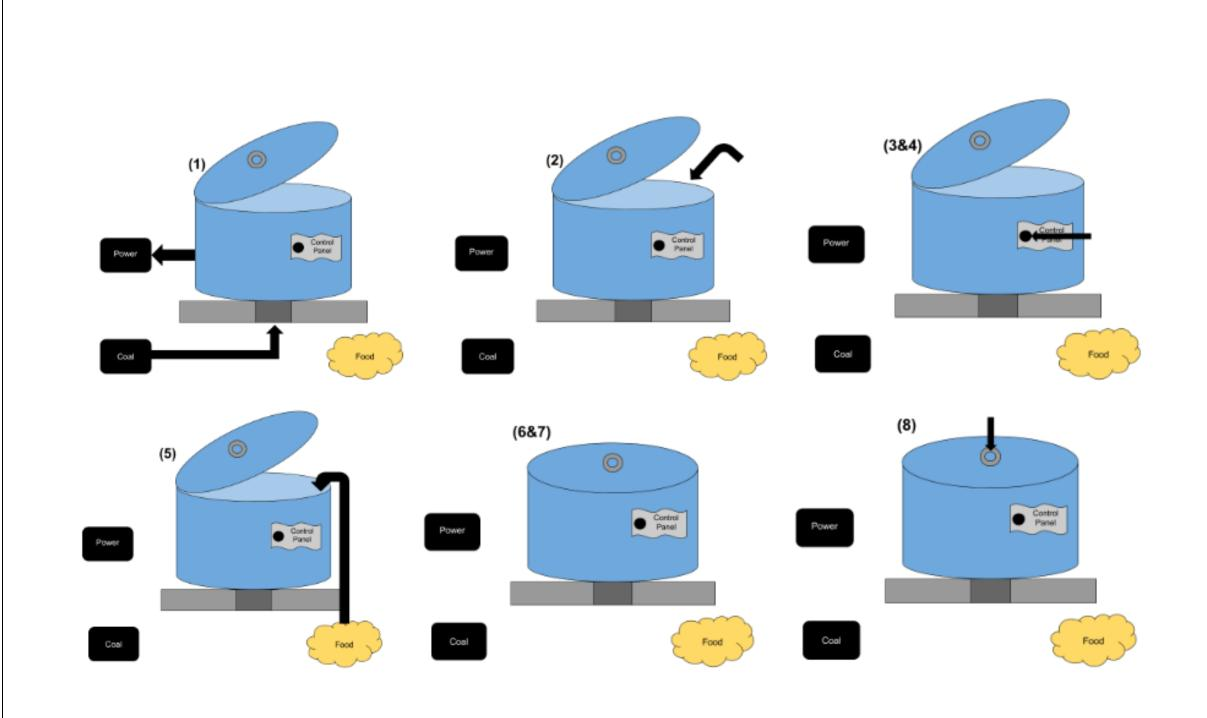


Figure 1: Functional block diagram
The pressure cooker requirements were found by
emulating current pressure cooker models and
adding in components to enable hybrid
functionality.

- Maintain an internal pressure of 12psi
- Reach Pressure in < 30 min</li>
- Be useable with either electric or solid fuel source

### Mission Scenario



- (1) Connect the pressure cooker to its power supply and add coal to hopper.
- (2) Fill it with water.
- (3&4) Push the start button and the pressure cooker begins heating up.
- (5) Put the food to be cooked inside (6,7) Seal the lid and allow the system
- to pressurize and cook the food.
  (8) After sufficient time has passed depressurize the cooker before
- depressurize the cooker before retrieving food

## Prototypes

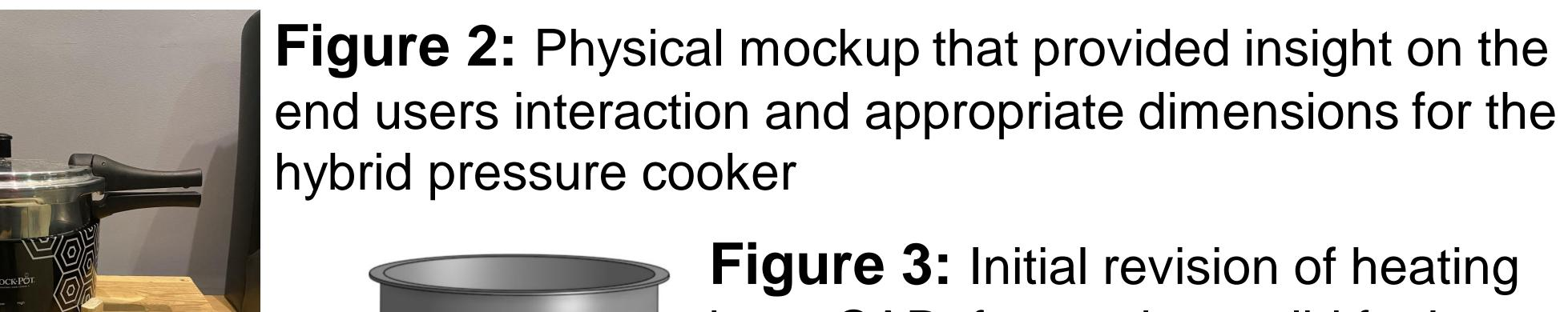


Figure 3: Initial revision of heat base CAD, focused on solid fuel hopper and calrod placement

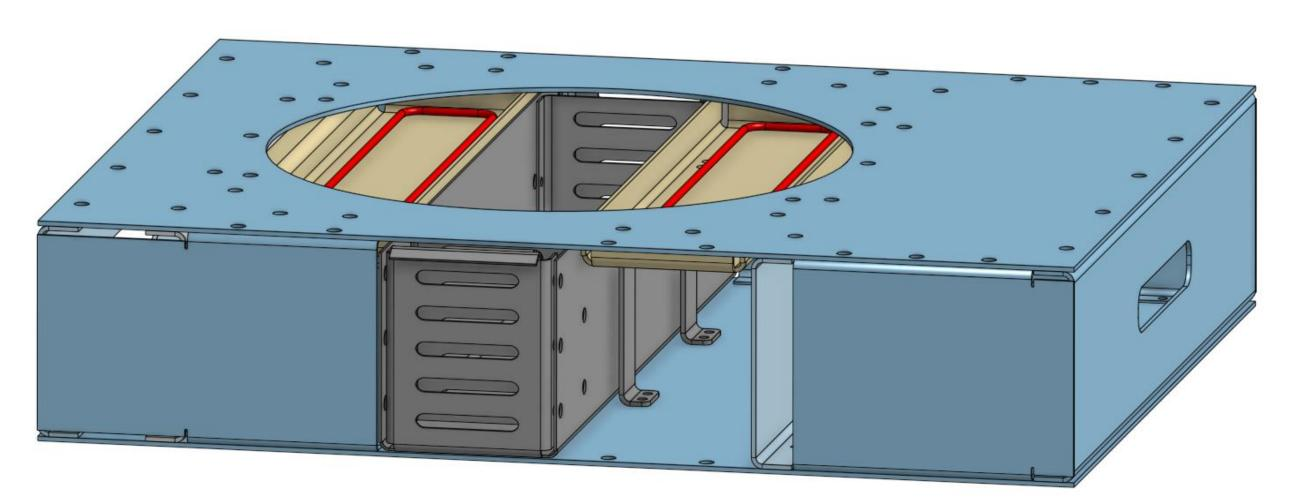


Figure 4: Final revision of heating base exposing the red calrod heating elements, inner supports, and consumer carrying slots

### Design and Development

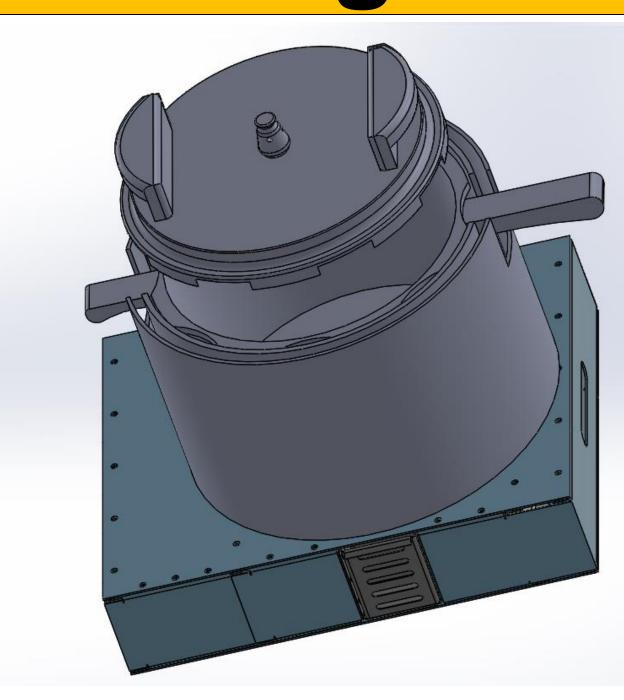


Figure 5: The assembly of the pressure cooker inside its hub and hybrid heating base.

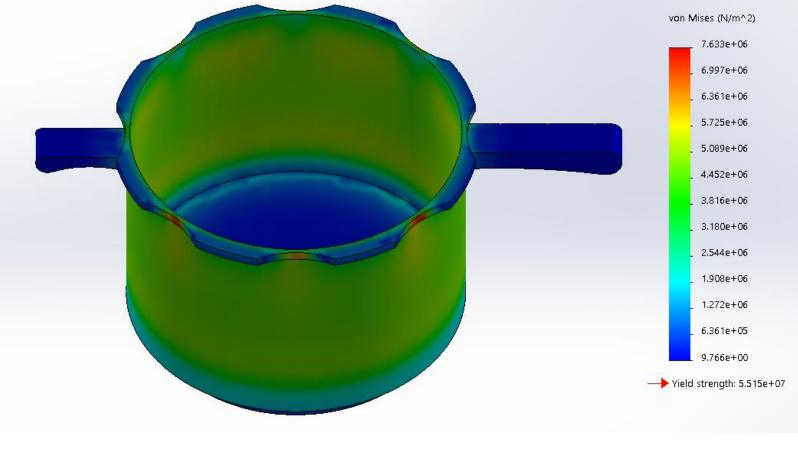
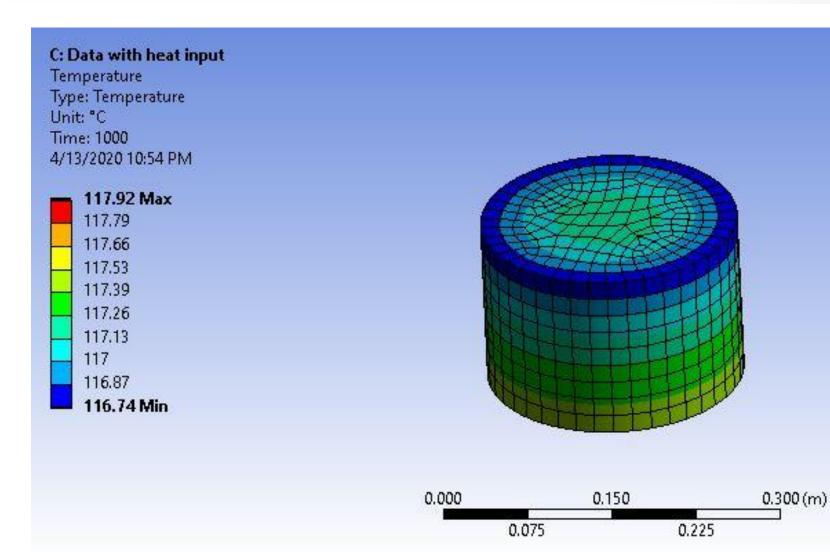


Figure 6: Finite Element Analysis contour simulating a 15psi pressure inside pressure cooker

Figure 7: Temperature contour of the internal water after 16 minutes with a 2W input



#### Future Work

Finalize the Design after extensive testing in the following categories:
•Product Effectiveness

•Cook common Mongolian cuisine in pressure cooker and test if the food can be cooked thoroughly in the 15-20-minute time constraint

#### Thermal Testing

•Have an electronic thermometer placed in the pot measure the temperature over the time of cooking. We analyze the data and see if there is any problems with the with transition from coal to electric heating

#### Customer Satisfaction

•Put the product in the hands of a controlled audience and have them take a survey on the usability, comfort, and simplicity of the product

#### Durability

•Continuously run through pressure cooker tests to identify points of failure and estimate life cycle of the product